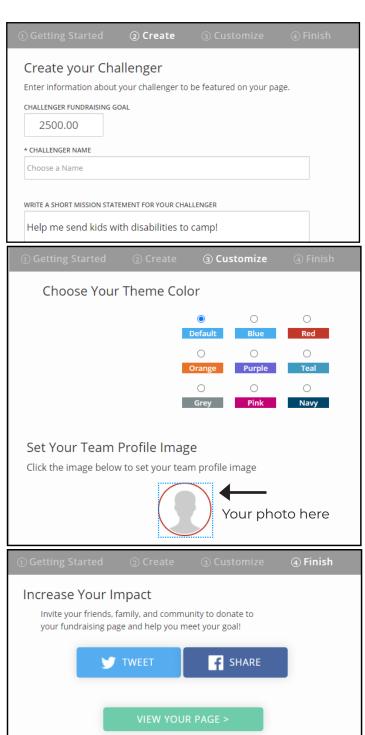
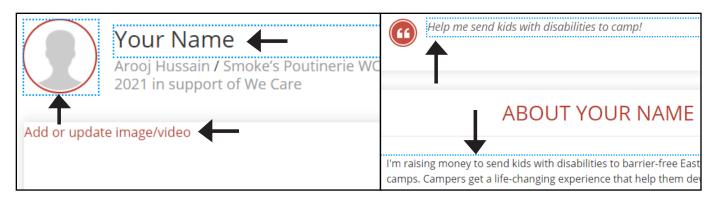
HOW TO REGISTER FOR THE WPEC CEO CHALLENGE 2023

- 1. Go to wecare.kindful.com/smokes-poutinerie-wpec-2023 and click Create a Challenger.
- If you were a Challenger last year, click the Sign In link at the bottom. Then click on Causes on the left, and click Details for the current event. Click Create a Challenger again.
- · If you are a new Challenger, create a new account.
- · On the Getting Started page, click Continue.
- 3. Create: enter your fundraising goal, your name or stage name, a short mission statement, and a description about you and why you're taking on this challenge in support of We Care kids. Click Create and Continue.
- 4. Customize: choose a colour theme, add a profile picture, and add an image or video to your page (for video you must use a YouTube or Vimeo link; for an image you can use an image link or upload a photo using a link will eliminate any need for cropping or editing). Click Save and Continue.
- 5. Share your page with your supporters: click View Your Page, then click Public Page to open your fundraising page. Copy your unique URL from the browser and paste the link into an email. See page 3 for tips on crafting your donation ask.



HOW TO EDIT YOUR WPEC FUNDRAISING PAGE

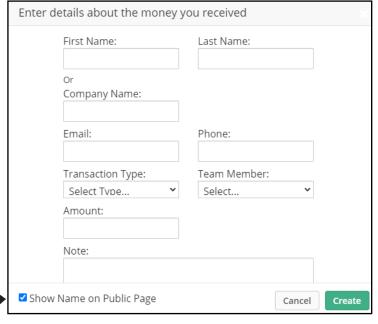
- 1. Log into your account at wecare.kindful.com/users/sign_in.
- 2. On the left-hand menu, go to Causes and click on Details.
- 3. Editing page: you can change your stage name, profile picture, image/video, mission statement and About section.



4. Click on the Public Page button to see your fundraising page and copy your unique URL. Enter Pledge Your Personal Page Public Page Edit Team Info

HOW TO ENTER A CASH/CHEQUE DONATION

- 1. Log into your account and go to your Editing page (as above).
- 2. Click on Enter Pledge in the menu at the top. Enter Pledge Your Personal Page
- 3. Enter the donor's information, the transaction type (cash, cheque or if someone has pledged a donation), team member (i.e. YOU), the amount, and any notes. You can also choose to display the donor's name on your page by checking the box (if left unchecked, they will be listed as Anonymous).



4. Click Create. The amount will be added to your fundraising total. Please bring cash and cheque donations with you to the event.

WHAT'S YOUR FUNDRAISING PAGE WELCOME MESSAGE?

You'll get more donations if you have a personal welcome message, which can go in the About section. But what should you write?

MAKE IT PERSONAL

Let us know why you're stuffing yourself with poutine for We Care. Do you have a personal connection to the cause? Or do you just believe all kids should get to have fun at summer camp? Tell us your story.

WHERE DOES THE MONEY GO?

Your donors want to know who they're supporting. Easter Seals camps allow kids with disabilities to have barrier-free fun, learn new skills, make friendships that last a lifetime, and realize they can support themselves in the future. You're raising money to bring joy to kids, no matter where they go to camp.

TELL THEM ABOUT WE CARE

We Care partners with the Foodservice and Hospitality Industry to send kids with disabilities to barrier-free Easter Seals camps. We give kids the opportunity to have a fun, confidence-building, life-changing summer camp experience, where they can focus on their disABILITIES.